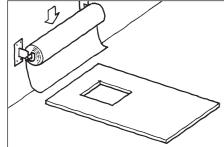


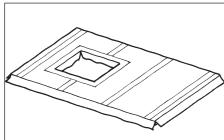
FIXING INSTRUCTIONS - PROTECT TF200 EXTREME FOR TIMBER FRAME CONSTRUCTION

Factory fixing

1. Attach roll to holder



3. Mark out stud



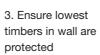
500mm max

4. Secure membrane to sheathing with austenitic stainless steel staples

2. Pull membrane

taut over panel

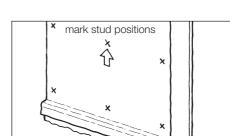


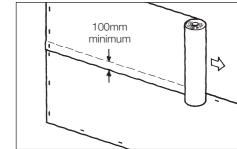


1. Unroll across

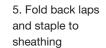
to sole plate

sheathing parallel



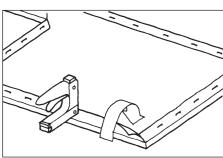


4. Fix second layer and repeat up to

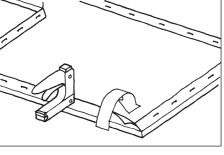


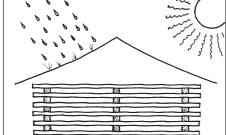
positions for wall

tie fixings



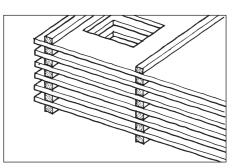
7. Protect stored panels from weather





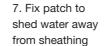
Other product purchased with this membrane:

Protect Reinforced Universal Tape. Protect Reveal Tape. Protect Double-sided Tape.



6. Store panels horizontally on battens to provide air space

5. Dress into door and window recesses and fix with staples



GENERAL

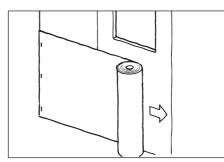
Protect TF200 Extreme must not be exposed to continuous working temperatures in excess of 80°C, such as in direct contact with hot pipes, flues or electric heating cables.

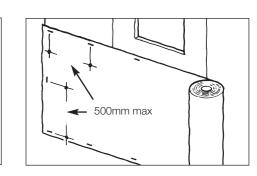
In accordance with good building practice, this product should be covered as soon as possible after installation and preferably not more than one month after initial exposure. If the exposure period exceeds one month then advice must be sought from the Glidevale Protect Technical department.

No maintenance of Protect TF200 Extreme is necessary once installed but it is important that the surface of the product remains clean during the installation process otherwise the performance may be impaired.

Protect TF200 Extreme is for use in timber frame construction on the COLD side of the insulation.

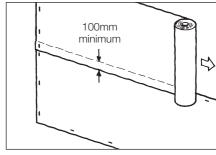
Site fixing



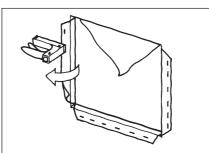


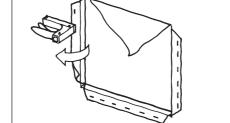
membrane with austenitic stainless steel staples

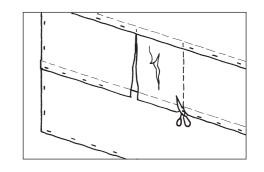
2. Secure



roof abutment

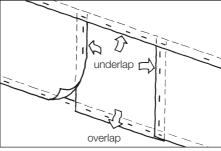


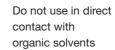


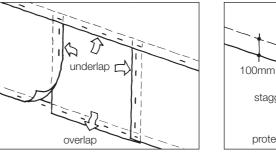


150mm

6. Replace damaged and torn membrane









8. Lap membrane correctly

stagger joints

protect lowest timber

For technical advice telephone +44 (0)161 905 5700

